

Instruction for use for swing check valves

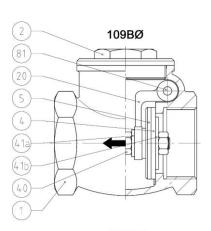


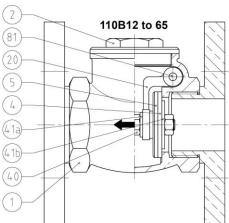
109B, AU19B, 109M AU109M, 110B, AU110B, 110M and AU110M

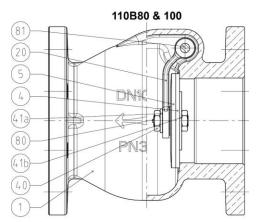
Operation

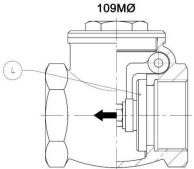
When the fluid flows in the direction of arrow stamped on the *body* **1**, it pushes the leaf and carries the opening mechanism. By opening this beating pivots about the *axis* **81** through the *lever* **20**. Assuming that the fluid is stationary, beating will close itself. By cons, if the direction of fluid flow is in the opposite direction, it tends to press the *disc* **4** against its support in the *body* **1** and therefore the fluid flow is completely blocked.

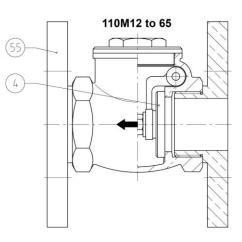
Ref. 109 / AU109

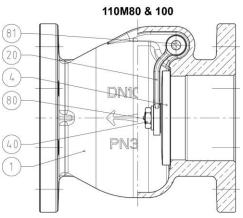












Ref. Document 0904DA083E version 02 of 27 January 2025



Ref. 110 / AU110